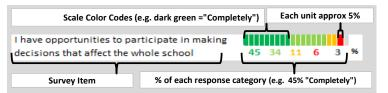
#### **HOW TO READ THIS REPORT**



#### **MEASURE SCORES**

#### • Scores are calculated by aggregating the response items in that measure, giving more weight to those reponse items that are harder to agree with.

· Because schools are compared to other schools in the district, performance may be labeled "weak" despite having a majority of positive responses to individual items.



0-19 VERY WEAK


**32** 36 20 **11** 

#### **RESPONSE RATE**

#### My School's Response Rate 33%

- Results not reported for schools with a response rate less than 30%.
- Results not reported for subgroups of less than 10; however, subgroup responses are included in school's aggregate ("All") results.
- · Response rate estimated by dividing the school's April 2014 enrollment by total number of children parents report having at the school.

### **SURVEYED PARENT RACE**



MULTIRACIAL OTHER/NOT SPECIFIED

#### SCHOOL RECOMMENDATION

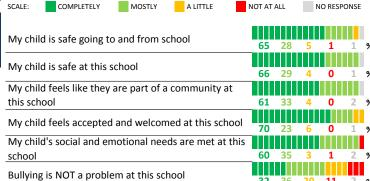
My School's Average Score

9.2

**51** 33 **13 3** 0

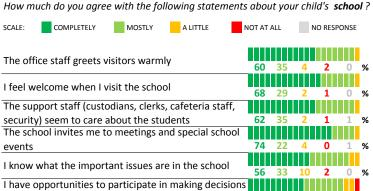
## **SCHOOL SAFETY**

How much do you agree with the following statements about your child's school?



# **SCHOOL COMMUNITY**

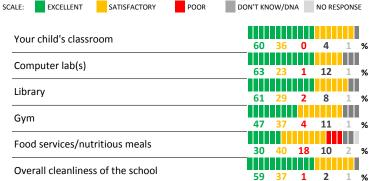




# **QUALITY OF FACILITIES**

My School's Score	56	NEUTRAL
-------------------	----	---------

How would you rate the quality of the following facilities at your school?



## PARENT-TEACHER PARTNERSHIP

that affect the whole school community

My School's Score	64	STRONG

How much do you agree with the following statements about your child's							
teacher?							
SCALE: COMPLETELY MOSTLY A LITTLE	IOT AT	ALL	N	IO RESE	ONSE		
The teacher(s) respects me	86	13	1	0	0	%	
The teacher(s) does his or her best to help my child			min	ıŭ		,,	
. ,	96	12	1			%	
learn	00	12		U	U	%	
The teacher(s) always has my child's best interest in	Щ	ЩЩ		ЩЦ			
mind	84	14	2	0	0	%	
I am comfortable sharing my concerns with this							
teacher(s)	84	12	2	2	0	%	1
NA							
My child can learn a lot from this teacher(s)		14	1	1	0	%	
My child will be more successful as an adult because							S
of this teacher(s)	75	22	2	1	0	%	
The teacher(s) let me know what they are working						· ·	1
, ,	68	25		2		%	
on in class	00	25				70	(
The teacher(s) contacts me personally to discuss my	Щ	Щ	Щ				1
child (strengths, weaknesses)	61	25	10	4	1	%	_
The teacher(s) provides suggestions for how to	T						٦
support my child in school	69	23	5	2	1	%	

# **ADDITIONAL ITEMS**

School ID - 610219

How much do you agree with the following statements?

SCALE: COMPLETELY MOSTLY A	LITTLE NOT AT ALL NO RESPONSE
I'm happy with my child's summer learnin	ng
opportunities.	<b>47</b> 32 <b>12</b> 6 4 %
I facility grading practices in this school	ara fair
I feel like grading practices in this school are fai	53 37 6 <b>2</b> 2 %
The children at this school respect the sch	and staff
The children at this school respect the sch	55 39 4 0 2 %

Network - Network 13

